

## WEEKLY ORDERS SURVEY



**SEPTEMBER 12, 2020** 

WEEK	HOW ARE YOUR ORDERS SO FAR THIS WEEK RELATIVE TO LAST WEEK?	WHAT ARE YOUR EXPECTATIONS FOR YOUR SALES ORDERS THE NEXT WEEK RELATIVE TO SALES SO FAR THIS WEEK?
4/1/2020	-3.2%	-5.1%
4/6/2020	-3.9%	-2.2%
4/13/2020	-1.2%	-1.6%
4/20/2020	2.9%	-1.8%
4/27/2020	4.0%	0.2%
5/4/2020	2.3%	0.6%
5/11/2020	2.1%	0.3%
5/18/2020	2.5%	0.0%
5/25/2020	0.1%	0.2%
6/1/2020	0.0%	0.0%
6/8/2020	2.1%	2.6%
6/15/2020	1.3%	0.5%
6/22/2020	1.8%	2.8%
6/29/2020	4.9%	1.6%
7/6/2020	0.8%	0.8%
7/13/2020	0.0%	-1.4%
7/20/2020	1.4%	0.2%
7/20/2020	0.7%	1.1%
8/3/2020	4.1%	4.4%
8/10/2020	-0.3%	-1.1%
8/17/2020	1.3%	1.0%
8/24/2020	1.6%	1.2%
8/31/2020	2.1%	0.6%
9/5/2020	0.6%	0.9%
9/12/2020	0.6%	0.0%

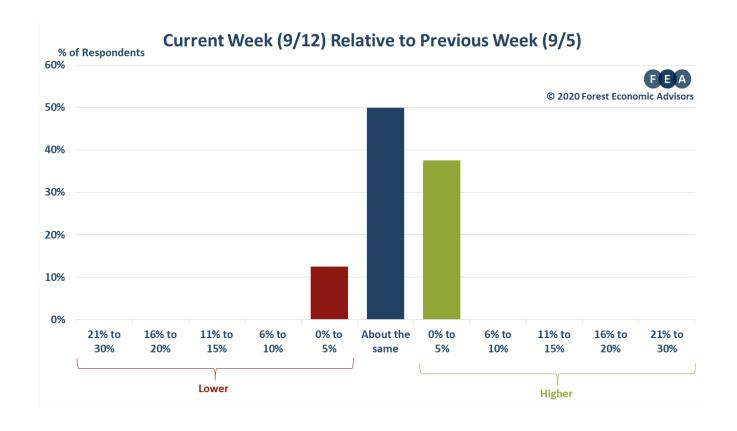


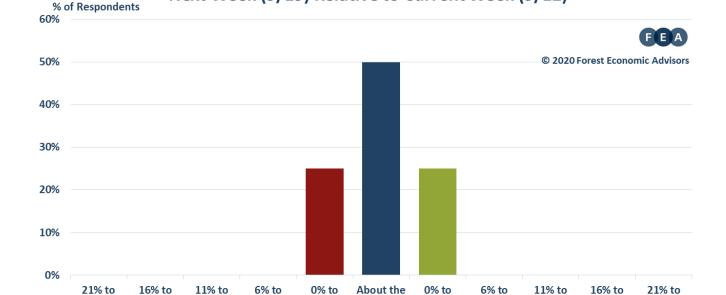


## **WEEKLY ORDERS SURVEY**



**SEPTEMBER 12, 2020** 



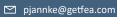


same

Next Week (9/19) Relative to Current Week (9/12)

5%

10%



15%

Higher

30%

30%

20%

15%

Lower

10%

5%

20%