


WEEKLY ORDERS SURVEY



JULY 13, 2020

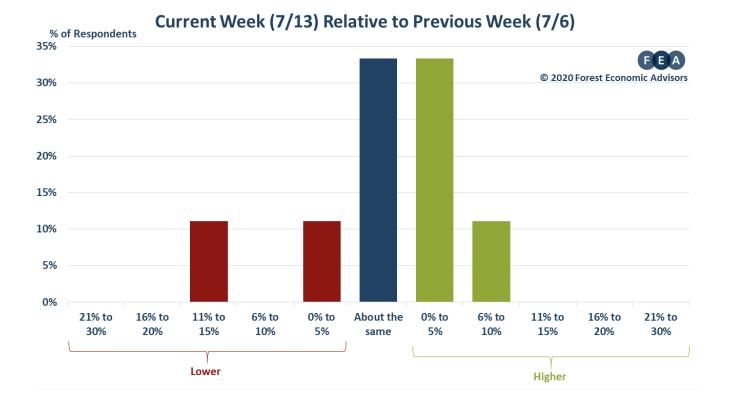
| WEEK | HOW ARE YOUR ORDERS SO FAR THIS WEEK RELATIVE TO LAST WEEK? | WHAT ARE YOUR EXPECTATIONS FOR YOUR SALES ORDERS THE NEXT WEEK RELATIVE TO SALES SO FAR THIS WEEK? |
|-----------|----------------------------------------------------------------|----------------------------------------------------------------------------------------------------------|
| 4/1/2020 | -3.2% | -5.1% |
| 4/6/2020 | -3.9% | -2.2% |
| 4/13/2020 | -1.2% | -1.6% |
| 4/20/2020 | 2.9% | -1.8% |
| 4/27/2020 | 4.0% | 0.2% |
| 5/4/2020 | 2.3% | 0.6% |
| 5/11/2020 | 2.1% | 0.3% |
| 5/18/2020 | 2.5% | 0.0% |
| 5/25/2020 | 0.1% | 0.2% |
| 6/1/2020 | 0.0% | 0.0% |
| 6/8/2020 | 2.1% | 2.6% |
| 6/15/2020 | 1.3% | 0.5% |
| 6/22/2020 | 1.8% | 2.8% |
| 6/29/2020 | 4.9% | 1.6% |
| 7/6/2020 | 0.8% | 0.8% |
| 7/13/2020 | 0.0% | -1.4% |



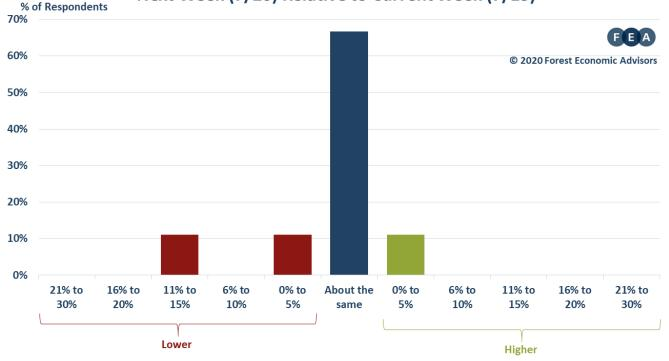
WEEKLY ORDERS SURVEY

JULY 13, 2020





Next Week (7/20) Relative to Current Week (7/13)



2